

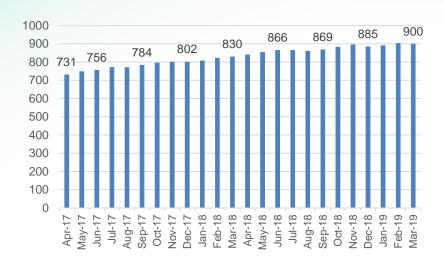
# Corporate Parenting Advisory Committee Quarter 4 / Annual Outturn 16<sup>th</sup> July 2019

Gweithio dros Gaerdydd, gweithio gyda'n gilydd Working for Cardiff, working together

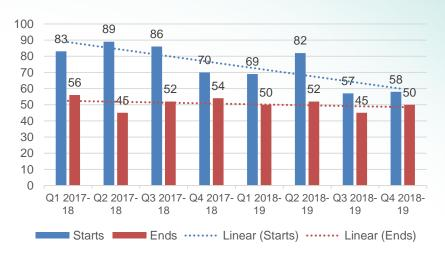
# **Key Statistics**

- 900 children looked after
- 266 starts of being looked after during the year
- 197 children ended being looked after during the year
- 56.6% of children looked after in regulated placements are placed in Cardiff (378 / 668), increasing to 76.5% when taking neighbouring authorities into consideration
- 100% of children looked after were allocated to a social worker
- Permanence secured for 42 children through adoptions during the year

#### Number of children looked after



#### Starts and ends of being looked after



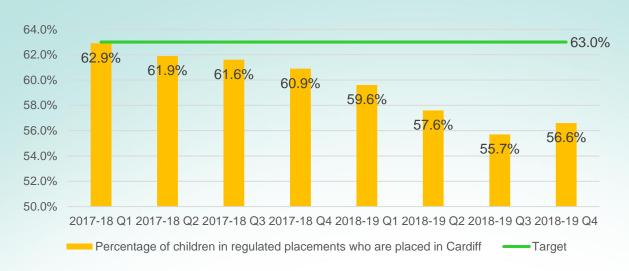






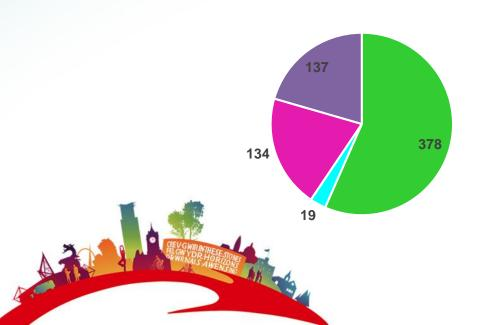
# Percentage of children in regulated placements in Cardiff

#### Percentage of children in regulated placements who are placed in Cardiff



This PI only counts children in regulated placements who are placed within the LA boundaries. When children placed in neighbouring authorities are included, the figure increases to 76.5%.

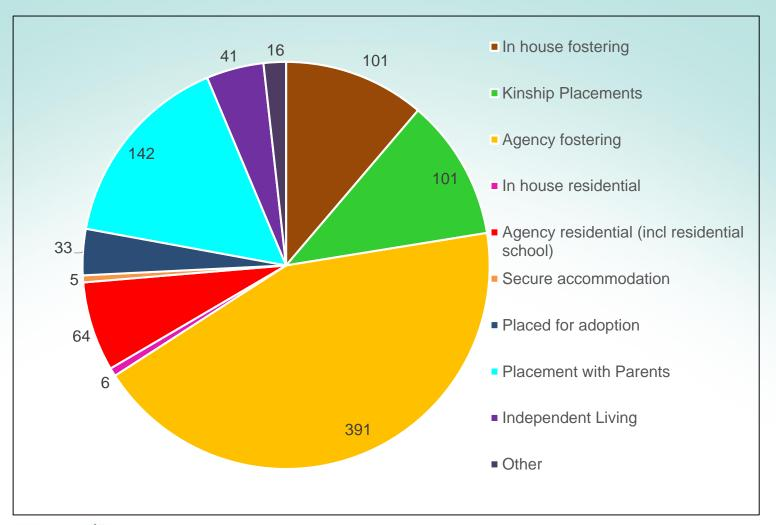
#### Breakdown of all children in regulated placements



- No of children in regulated placements in Cardiff
- No of children placed with relative carers outside Cardiff
- No of children placed in neighbouring authorities
- No of children placed further afield for reasons of safeguarding, needing a specialist placement or availability of placements



# **Placements**









# **Placement with Parents**



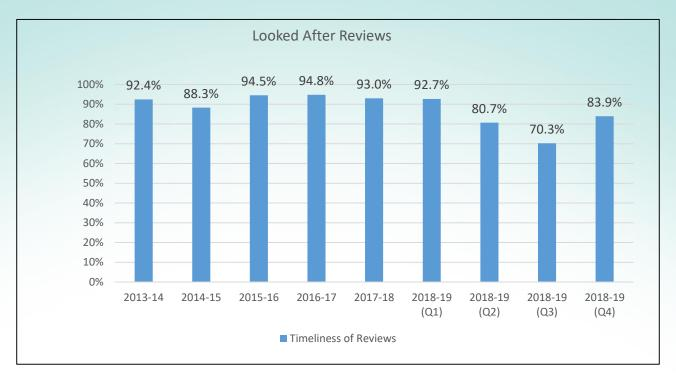


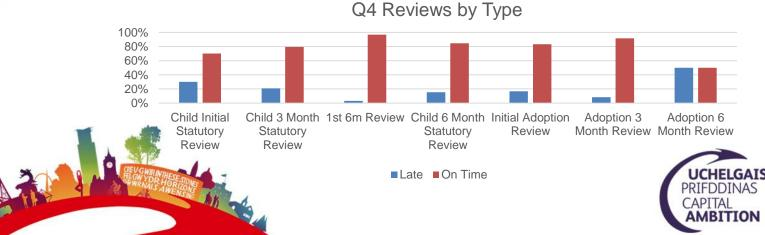




## **CLA Reviews**

2018-19 = 82% on time (1,913 / 2,333)







# **Statutory Visits**

2018-19 = 94% on time (2,183 / 2,333) w/c 24.06.19 = 39 statutory visits overdue





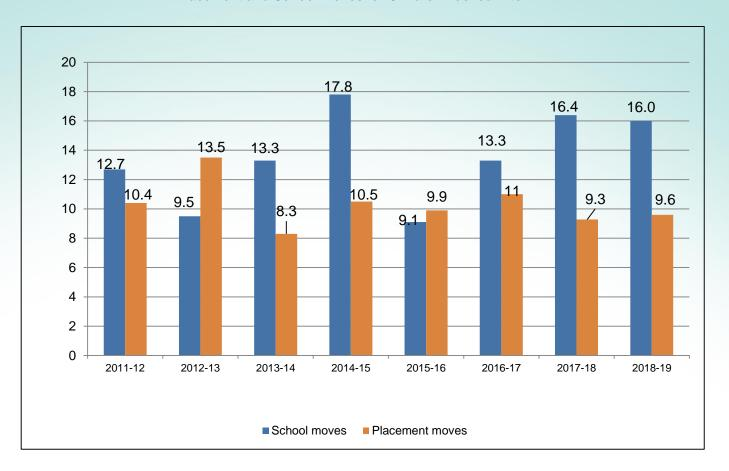




## Placement and school moves

## Remain stable

#### Placement and School Moves for Children Looked After



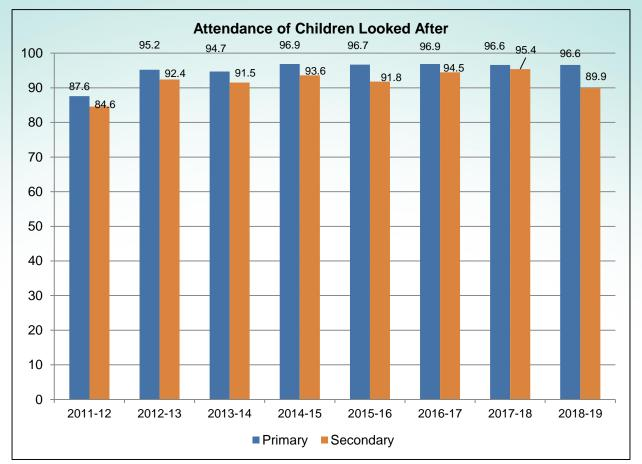






# **Education**

Primary school attendance stable at 97% Secondary school attendance decreased to 90%





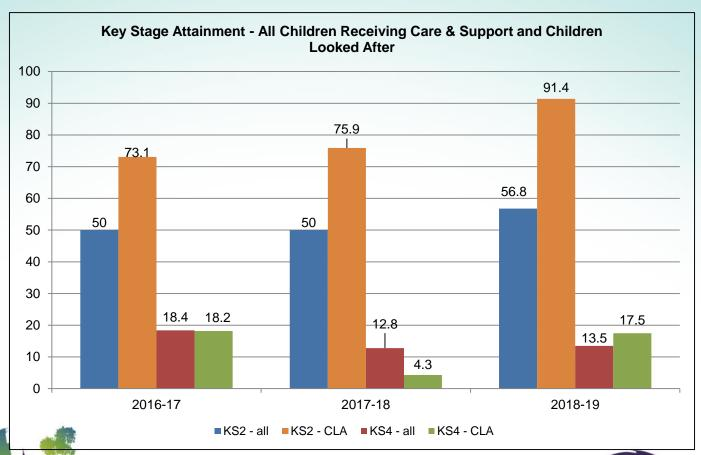




# **Education**

Key Stage 2 & 4 CLA perform better than all children with care and support needs

Performance drops significantly at Key Stage 4

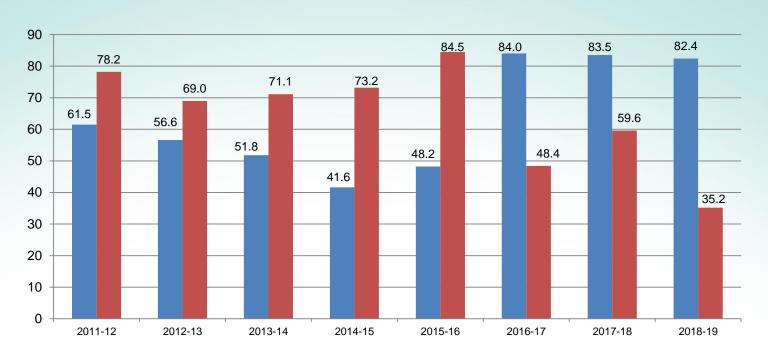






# Health

### **GP Registration and Dental Checks for Children Looked After**



■ GP registration

■ Dental checks







## **Care Leavers**

Higher % of care leavers in ETE 24 months after leaving care than 12 months for first time

